EMPLOYABILITY OF HIERARCHIES CLUSTER TECHNIQUE TO ENHANCE THE EFFICACY IN DOCUMENT CLUSTERING IN VARIED DATASETS.

HIERARCHIES CLUSTER TECHNIQUE IN DOCUMENT CLUSTERING

Diksha Gulati

ABSTRACT

In this paper we introduce the PHOCS-2 calculation, which removes an "Predicted Hierarchy of Classifiers". The extricated pecking order causes us to improve execution of level arrangement. Hubs in the chain of importance contain classifiers. Each middle hub Corresponds to an arrangement of classes and each leaf hub relates to a solitary class. In the PHOCS-2 we make estimation for every hub and accomplish more exact calculation of false positives, genuine positives and false negatives. Halting criteria depend on the aftereffects of the level characterization. The proposed calculation is approved against nine datasets.

I. INTRODUCTION

The idea of order is extremely broad. It can be utilized as a part of numerous applications, for instance, content mining, sight and sound handling, therapeutic or natural sciences, and so on. The objective of content grouping is to allot an electronic record to at least one classification in light of its substance. The conventional single-name arrangement is worried about an arrangement of reports related with a solitary mark (class) from an arrangement of disjoint names. For multi-mark order, the issue emerges as each report can have more than one name. In some order issues, names are related with a various leveled structure, in which case the assignment has a place with progressive grouping. In the event that each archive may relate to more than one hub of the progression, at that point we manage multi-name various leveled grouping. For this situation, we can utilize both progressive and level characterization calculations. In progressive grouping, an order of classifiers can be assembled utilizing a chain of importance of marks. In the event that names don't have a progressive structure, we can extricate an order of names from a dataset. It can help us to improve characterization execution. Be that as it may, there are some broad issues in the zone of various levelled order:

- In a few cases characterization execution can't be improved utilizing a progressive system of names. A few Authors demonstrated that level arrangement outflanks a progressive one if there should arise an occurrence of an expansive number of marks. So one ought to dependably contrast a chain of importance and the level case as a pattern at each progression of the pecking order extraction.

- A chain of importance is assembled utilizing a few suppositions and estimations. One needs to make more exact estimations all together not to give execution a chance to diminish because of harsh calculations. In progressive characterization, a little mix-up made by the best level of classifiers incredibly influences the execution of the entire grouping.

- Algorithms of extricating chains of importance require some outside parameters. One needs to achieve adjust between the quantity of parameters and the viability of a calculation. Inevitably, fewer parameters prompt more straightforward utilization. In the past work we proposed and benchmarked the PHOCS calculation that concentrates a pecking order of marks, and we demonstrated that various levelled characterization could be superior to a level one. The primary commitment of this work is upgrading the PHOCS calculation. We seek after the objective to build execution of various levelled characterization utilizing pecking orders worked by the PHOCS calculation. We need to achieve this objective by tackling the issues recorded previously. We influence the estimation to work more exact. We influence estimation of false positives, to genuine positives and false negatives and after that compute relative measures. We change ceasing criteria too. In the principal rendition of the PHOCS, we utilized an outer parameter that made the profundity of our Predicted chain of importance close to five. We evacuated this parameter, and as ceasing criteria, we now utilize an examination of our evaluated execution with the level arrangement comes about.

II. STATE OF THE ART

In content arrangement, the greater part of the examinations manage level grouping, when it is accepted that there are no connections between the classes. There are two fundamental progressive order strategies, to be specific, the enormous detonation approach and the best down level-based approach. In the huge explosion approach, a report is appointed to a class in one single step, though in the best down level-based approach, grouping is performed with the classifiers worked at each level of a pecking order. In the best down level-based approach, an arrangement issue is deteriorated into an arrangement of littler issues relating to progressive parts in a tree. Initially, classes are recognized at the best level, and afterward the lower level qualifications are resolved just inside the subclasses at the suitable best level class. Each of these sub-issues can be fathomed considerably more precisely also. Besides, a more prominent precision is achievable in light of the fact that classifiers can recognize and disregard shared characteristics between the subtopics of a particular class, and focus on those highlights that recognize them. This approach is utilized by most various levelled characterization strategies because of its effortlessness. They use the known various levelled (scientific categorization) structure worked by specialists. One of the conspicuous issues with the best down approach is that misclassification at a more elevated amount of a progressive system may compel a report to be wrongly steered before it gets ordered at a lower level. Another issue is that occasionally there is no predefined chain of command and one has first to manufacture it. It is generally worked from information or from information names. We address the last issue, which appears to us not that computationally mind boggling, since the quantity of names is normally not as much as the quantity of information characteristics. In our exploration, we take after the best down level based approach using a various levelled subject structure to separate the issue of characterization into a succession of easier issues. There

75

are approaches suggesting straight discriminant projection of classes to make pecking orders in view of their similitude. They demonstrate that characterization execution improves as contrasted and a level case. There is a scope of techniques intended to diminish the multifaceted nature of preparing level classifiers. Generally, they packet information into two sections and make a two-level progressive system, e.g.

The HOMER technique develops Hierarchy of Multi-mark classifiers, every one managing a significantly littler arrangement of names regarding and with more adjusted illustration dissemination. This prompts an enhanced evaluated execution alongside direct preparing and logarithmic testing complexities as for. At the initial step, the HOMER naturally composes marks into a tree-formed chain of importance. This is expert by recursively packeting an arrangement of names into various hubs utilizing the adjust clustering calculation. At that point it manufactures one multi-mark classifier at every hub separated from the takes off. In the PHOCS, we utilize a similar idea of chain of importance and meta-names. Tsoumakas et al. too present the RAkEL classifier (RAndom k labELsets, k is a parameter determining the measure of label sets) that beats some notable multi-mark classifiers. In the current work, the creators utilized datasets with predefined progressive systems and endeavoured to figure them, however did not build a chain of importance that could be useful for order. For the most part, this is a more difficult undertaking than a standard various levelled multi-name order, when classifiers depend on a known class progressive system. In our exploration, we seek after a comparative target. In 2011 the second Pascal challenge on extensive scale grouping was held. Wang et al. got the primary spot in two of the three benchmarks. They improved the level kNN strategy and outflanked progressive arrangement. They utilized a fascinating technique for building a progressive system too, which utilizes just existing marks without the utilization of any metanames. The execution was lower than in the level case. There are two particular issues when building scientific classification such. For instance, Reuters-21578 as of now has meta-names that sum up different marks. They are not utilized as a part of the grouping. Some datasets don't have such meta-marks or any structure of names. Another issue is that two fundamentally the same as marks, related with two adjacent classes, ought to be on one layer. Nonetheless, in such method for building order the might be placed in a parent youngster connection. To settle the specified issues, we will assemble a progressive system utilizing meta-marks.

III. MULTI-LABEL HIERARCHICAL CLASSIFICATION

3.1. General Concept

The primary thought is change of a multi-name arrangement undertaking with a vast arrangement of marks L into a tree-molded chain of importance of less difficult multi-name grouping errands, every one managing a modest number k of names: $k \ll |L|$ (once in a while $k \ll |L|$). Underneath takes after the clarification of the general idea of the multi-name progressive characterization. Every hub n of this tree contains an arrangement of names L. Figure 1 indicates 6 leave and 3 interior hubs. There are |L| leaves, each containing a singleton (a solitary component set) { } with an alternate mark j of L. Each inward hub n contains a union of label sets of its youngsters: = , c children(n). The root obliges every one of the names: = L. Meta-name _n of hub n is characterized

as conjunction of the names related with that hub: = Meta-names have the accompanying semantics: an archive is considered commented on with the meta-name on the off chance that it is commented on with no less than one of the marks in. Each inward hub n of a progressive system additionally suits a multimarket classifier. The errand of is to foresee at least one meta-marks of its youngsters. In this way, the arrangement of marks for is = {c children (n)}. Figure 1 demonstrates an example chain of importance created for a multi-mark order assignment with 6 names. For multi-mark arrangement of another report, the classifier begins with and afterward advances it to the multi-name classifier of the kid hub c just if is among the expectations of. The fundamental issue in building progressive systems is the manner by which to convey the names of among the k kids. One can appropriate k subsets such that the names having a place with a similar subset stay comparative. In, the number k of names is a set given for each.

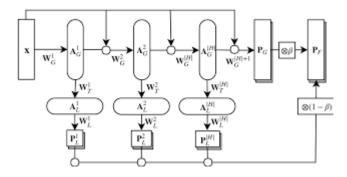


Fig 1: Hierarchical multi-label classification work flow.

3.2. Building One Layer: Example

In this work, we take care of the issue of appropriation of names among youngster's hubs by picking the best estimation of k at every hub as indicated by the estimation of the pecking order execution. We utilize the separation and vanquish worldview for our calculation outline. Our calculation begins from the entire arrangement of names and its objective is to assemble a pecking order of names upgrading characterization execution. In each progression, we separate the present arrangement of names into clusters that compare to the kid hubs of that set. Our calculation is recursive and continues until the point that the present set contains just a single mark. Such sets will be leaves of the pecking order. Outline of one stage of our calculation can be found in Figure 2. It will continue in the accompanying way. We have 6 marks.

2. We cluster names with various k, which brings about 3 distinct segments (k = 2; 3; 4).

3. We assess which packet is the best for the characterization utilizing the execution estimation work (part 4). In this case we utilize packet number 2 (Figure 3).

4. We utilize the packet chose at the past advance and go to stage 2 to process fl4; 15; 16g (Figure 2).

e-ISSN: 2249-4642, p-ISSN: 2454-4671

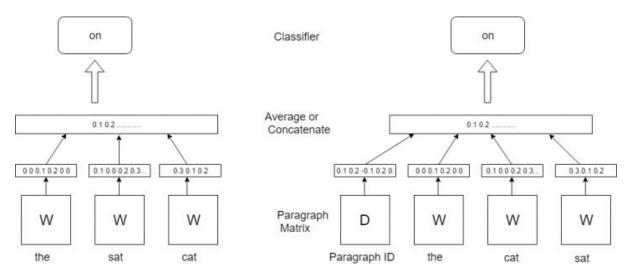


Fig 2: One layer in document clustering

There is no compelling reason to make clustering for fl1g and fl2; l3g since their dividing is selfevident.

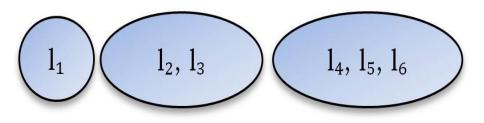


Fig 3: Partition Example

3.3. Calculation for Building Hierarchies

Our calculation is recursive (Algorithm 1). It takes a preparation dataset as an info, and the base what's more, most extreme quantities of clusters and. It begins from the entire arrangement of marks, makes K-implies clustering of them for an alternate number of groups from to (line 4). We group names utilizing records as parallel highlights for clustering. On the off chance that a mark is related with a report, at that point comparing highlight esteem is 1, generally 0. Highlight space measure breaks even with N, where N is the quantity of records. We form meta-names from clusters for each segment (line 5) and measure their productivity utilizing an order assignment (line 6). All arrangements of groups are possibility for the following layer of the progression. We pick the best packet with the assistance of an estimation calculation (line 8). Utilizing the best-evaluated packet, we manufacture meta-names (each metalmark comprises of classes from one cluster, line 10). From that point onward, we make this procedure recursive for the youngster metalmarks.

3.4. Algorithm Complexity

Let levels with 2. Signify N as the quantity of archives. Indicate M as the quantity of properties. Indicate |L| as the quantity of marks. Consider the computational multifaceted nature of the initial

step of the calculation. Each grouping has many-sided quality O (M N |L|) (line 4 in Algorithm 1).

We will likewise prepare O () double classifiers for one clustering (line 6 in Algorithm 1), the intricacy of preparing one classifier is O (f (M, N)). So the many-sided quality of cycle (lines 3–7 in Algorithm 1) has unpredictability O (M N |L| + f(M, N)). The forecast work has the many-sided quality O (|L|) for each group. For every one of the clusters it is O (|L|) (line 8 in Algorithm 1). So the running time in the root hub can be characterized as the whole of these amounts: O (M N |L| + f(M, N) + |L|).

Algorithm 1 The PHOCS algorithm for hierarchy building Give us a chance to consider the computational multifaceted nature of building one layer. Assume every hub at this level has N records, despite the fact that they are less. Since each mark of L lies in a solitary cluster, the add up to multifaceted nature of all clustering's on the layer is O (M N |L|. Thus, the multifaceted nature of the forecast work for all clusters in all hubs won't surpass O (|L|). Indicate the mean number of marks in the archive as A; while indeed, the quantity of reports in all hubs at a similar level does not surpass N A. In the event that the classifier learning calculation has direct unpredictability as for the quantity of reports, the many-sided quality of building all classifiers won't surpass O (A f (M, N)). So the running time of building a layer can be characterized as the aggregate of these amounts: O (M N |L| + |L| + A f (M, N)). Much of the time it is not as much as O (f(M, N)) = O (f(M, N, L)), where f(M, N, L) is many-sided quality of building a multimark classifier in twofold change case. We demonstrated the multifaceted nature of building one layer. The quantity of layers in a decent chain of command does not surpass 5. In our paper we utilized the choice tree calculation C4:5 [18]. For C4:5 f(M, N) = M N log(N).

IV. PERFORMANCE ESTIMATION

4.1. General Idea The objective of the execution estimation work is to assess grouping execution of each packet. With our estimation work, we need to figure out which packet is better. We utilize a preparation set for this capacity. In the meantime, we require a test set so as to choose which packet is better. We utilize a piece of the preparation set for this, and the other part stays for preparing purposes. We manufacture a classifier for each packet. Each group speaks to one class. We characterize the records and get the execution measure that shows how great a specific packet is. Different measures can be utilized as a part of our calculation. The objective of our calculation is to manufacture a progressive system with an ideal execution measure. For instance, for packet into 2 groups we get the characterization execution measure 0:97 (Figure 5). For packet into 3 clusters the measure is 0:93 and for segment into 4 groups it is 0:88. We trust that on additionally layers of the chain of command, the packet into k clusters will be the same as in the execution table (Figure 5). We likewise know different highlights of groups, for example, estimate, assorted variety, and so on. Along these lines, it is conceivable to investigate every single conceivable segment and in addition last chains of command and to assess their execution. For instance, one might need to make estimation for segment into 3 clusters (Figure 3). Cluster { } has just a single class and we accept that its execution is 1. Cluster { } have 2 classes and its execution is accepted 79

e-ISSN: 2249-4642, p-ISSN: 2454-4671

to be like the execution from the table, which is 0:97. Cluster $\{ \}$ can be grouped further in 2 distinctive ways (Figure 4). We ascertain the quantity of names at various levels for straightforwardness. So we don't recognize which marks are in the group of size 2: $\{ \}$, $\{ \}$ or $\{ \}$. At long last, we have just two distinct packets (Figure 4). We make execution estimation for the principal packet in light of the table from Figure 5. It is 0:93. The execution of the second packet can't be evaluated utilizing the referenced table since it contains a sub-pecking order. We propose a specific approach for doing this.

4.2. Approach

In the past form of our calculation (we will allude to it as to PHOCS-1) we made estimation in the accompanying way. We utilized F1-measure as an execution measure and expected that the F1- measure winds up noticeably littler layer by layer (as the progression is developing), that is, the F1- measure on layer k is bigger than on layer k+1. We evaluated it at k+1 level as = where I is the layer number. This estimation is somewhat unpleasant and it is conceivable to make it better. We propose to utilize total estimations of mistakes and the structure of hubs and also more data about groups—their size and execution esteems.

We will signify:

 \Box C – cluster estimate;

 \Box NC – the quantity of reports in the group;

 \Box K – the quantity of tyke groups;

 \Box AC – the normal number of marks for records in the group;

 \Box S – the quantity of conceivable further segments for the group;

 \square *index is utilized for evaluated numbers and measures;

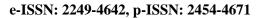
 \square *max record is utilized for the best estimation for the group (among every single conceivable packet of this cluster);

 \Box *result list is utilized for estimation of the entire segment (split);

 \Box q list signifies the quantity of packets for a specific group;

 \Box T list is utilized for the estimations of the execution measure in the table that we fill in (like in Figure 5). Each record in the table relates to a particular number of youngster groups K.

We will probably gauge the total estimations of genuine positives (TP*), false negatives (FN*) and false positives (FP*). At that point we need to figure relative execution measures that can be utilized for enhancing the progressive system, for example, F1-measure (F1*), Precision (P*) or Recall (R*).



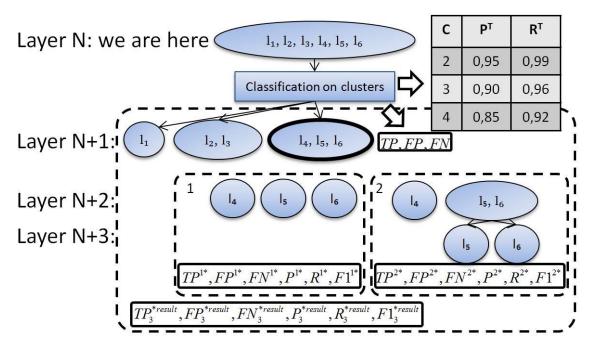


Figure 6. Estimating performance for cluster fl4; 15; 16g.

The case of estimation process is spoken to in Figure 6. Expect that we are at present on layer N. On this layer we have officially made grouping (Figure 2, stage 2) and filled in the execution table (Figure 5). Expect, we are assessing characterization execution for one of the packets fl4; 15; 16g (Figure 3 k = 3 and Figure 6) with two methods for part (Figure 4, S = {1, 2} TP*, FN*, and FP* are registered in the accompanying way:

 \Box TP*. The quantity of genuine positives will diminish with each next level of the pecking order. TP_ will rely upon R and we will surmise it with the accompanying capacity:

= TP levels with 3 for

and 2 for = (Figure 6, layer N + 2).

 \Box FN*. We know TP*, , . Along these lines, = - .

 \Box FP*. The principle issue is to apprise FP.

Undoubtedly the consequence of FP_N+1 ought to be between TP and FP + TP . We utilize a somewhat negative estimation of it: = FP + TP.

We registered TP*, FP*, TN* on various layers of our group. We trust that a progression ought to be fairly adjusted with leaves on the last two layers as it were. Give us a chance to signify the last layer as M. At that point there are two gatherings of leaves: leaves on the last layer () and leaves on the past layer - 1). + - 1 = C. For instance, Figure 6 speaks to a group of size 3. All leaves are on layer N + 2 for the main split. One leaf is on layer N + 2 and two leaves are on layer N + 3 for the second split.

In this way, we can locate the best further apportioning of the group. On the off chance that we expand F1, at that point the best packeting of the cluster will segment with the maximal F1. We

INTERNATIONAL JOURNAL OF RESEARCH IN SOCIAL SCIENCES AND HUMANITIES

e-ISSN: 2249-4642, p-ISSN: 2454-4671

will utilize _max with supreme estimations for the best assessed apportioning of our cluster. $F1_max = max i2S F1i_$. We consider the measure of clusteres so as to figure estimation for the entire packet (split). The more records there are in a cluster the higher impact they have on the estimation. Estimation is made for each cluster independently. To start with, we locate the best further apportioning of the cluster. Second, we outline the supreme numbers.

Presently we can figure the relative measures, and. The general thought is to limit the quantity of outside parameters in our calculation. Ought to continuously equivalent 2, and is the main outside parameter and it ought not be more prominent than the square base of |L|. We have changed the ceasing criteria of our calculation. We influence examination with the level grouping to come about as ceasing criteria. In the event that our expectation is more terrible than the level case, at that point we stop additionally working of the chain of command (in the past variant we quit building a pecking order after a few layers).

4.3. Performance Estimation Function Give us a chance to compress the proposed approach for execution estimation in an arrangement of steps. We had finished the accompanying strides previously the call of the execution estimation work:

1. A specific number of marks is given.

2. The marks are clustered. Accordingly, we have diverse segments.

3. Characterization is finished utilizing the groups for various allotments.

4. A table with the execution measures of arrangement for all clusters is filled in (

, and). TP, FP, FN for all clusters are spared.

The contribution for the execution estimation work is the accompanying:

- Partitions setup (the quantity of various packets, their sizes).

- Clusters arrangement (TP, FP, FN as the after effect of order, C, ,).

- A table with the measures.

At last, we can list all means of the execution estimation work (indicated as capacity PERFESTIMATE in the Algorithm 1): 1. For every conceivable further dividing of each

cluster in each packet:

a) Tally the quantity of leaves on various layers of the Predicted scientific classification (n).

b) Assess the quantity of positives and negatives

c) Assess relative measures.

2. For each group, gauge the best further apportioning.

3. For each segment (for every k), evaluate the supreme and relative parameters on the present Layer.

e-ISSN: 2249-4642, p-ISSN: 2454-4671

4. Pick the best packet in light of The estimation work restores the best packet and the evaluated execution for it.

V. EXPERIMENTS

Every one of the examinations is performed on multi-name datasets accessible at [19]. Table 1 displays essential measurements, for example, the quantity of illustrations and marks, alongside the insights that are applicable to the name sets [16]. Multi-Label order issue can be fathomed in various ways [2]. Issue change strategies permit changing over a multi-mark issue to a solitary name one. The following is the rundown of the most habitually utilized methodologies:

- Binary Relevance. One forms a classifier for each mark, which will settle on a choice about this name.

- Label Power-set change. One forms a multiclass classifier, where each class relates to an arrangement of marks related with a report.

- One versus one. One prepares a classifier for each combine of names. The choice is made by voting. We expelled the outer parameter, so the PHOCS-2 has just two parameters: which should constantly level with 2, and, which can be the main outside parameter in the perfect case.

We improved F1-measure in correlation with the outcomes from [4] for each of the four datasets that we utilized there. In all cases the present adaptation of the calculation showed the best execution (F1-measure). The trial investigation of the PHOCS-2 execution on nine multi-name datasets legitimizes its adequacy. We showed signs of improvement bring about five of them contrasted and the level case. It was hard to enhance the aftereffect of the Genbase, on the grounds that its execution is as of now 0:97, and we have not enhanced the execution in the Media mill and the Yeast. HOMER [15] was tried just on two datasets. One of them is Media mill and we can look at comes about. There is no benchmark in [15]. PHOCSv2 beats HOMER by 10% in F1-measure on Media mill dataset. Much of the time, our calculation gives better F1 because of better Recall. We can enhance different measures too. It is valuable when one has particular prerequisites to a classifiers execution.

VI. RESULTS AND CONCLUSION

We proposed a few upgrades for the PHOCS calculation that manufactures progressive systems from level Clustering's with a specific end goal to upgrade grouping exactness. To fabricate a superior progressive system, we utilized total estimations of mistakes, utilized the number and structure of hubs, group sizes and individual execution esteems for each cluster. We changed the ceasing criteria also to contrast our progressive system and a level one. The test examine demonstrates viability of the improvements. We have evacuated one of the parameters also. Accordingly, it has turned out to be less demanding to utilize the PHOCS. Our future work will be identified with enhancing the execution estimation work and including a probability to come back to a past layer if there should be an occurrence of false expectation. We might want to utilize or make a classifier that can exploit a chain of command. Another objective is to contrast our calculation and EkNN [3] that has won the second Pascal challenge.